acquisitions traded convertible younger SUC simply ase required **ISSUE** negotiate tap regular Inc alue little 5 don Attract ommon O 0 etc **Bolster** 00000 0 **IPOs** D also 8 Facil 0 liluted subject proportion ability valuable Create almost **O** publicly going listed o providing type transitory dissolution ba D lis opportunities diversify nk determine



ASX IPO LAUNCHPAD



- Get Media Attention
- Inform Potential Investors
- Reinforce your Market Brand

THE BLUEPRINT



GLOBALLY Accredited Newswire

Components in this Offer

- Prospectus Distribution prior to listing date
- 2 x In Studio (Sydney) or Remote (Skype) Video Interviews
- 4 staged Announcements/Media Releases prior to listing date

All material distributed via ABN Newswire Global Financial Media Platform – AU\$3,850 INC GST



WHO WE ARE

GLOBALLY Accredited Newswire



- International Equities News Provider
 To The Capital Markets in 13 Languages
- Industry Leader in Corporate Communications
- The Most Widely Integrated Professional Newswire





WE ARE RESULTS DRIVEN

PROVEN Market Influence

- Our Clients are Industry Leaders
- Outperform Their Peers
- Attract Global Attention
- And are Found Easily on Professional Terminals, Websites and Internet Search

3-BLOOMBERG											
			SURVE QUOTE QUOTE MON	ALT NEWS MS	G MENU PG BA	PGFW	_	_	_		
			SS M Equity • IPO •							Message	合 💽 🗟 🔅
	for ex			cod fo	aarch (Mon		to Romo	o Lact F	iltor	
<search></search>		05) Ed	for Advan it Search	96) Ac	ctions -			ettings	e Last F		0fferings
Type IP0	🖬 Addl	Rights	Announced ad × Australia	Last 12	Months		, 50	.ceings	Deals 597		Curr USD
Asia Pacific	🗙 Asi	a Develope	ed 🗙 Australia		×						22:50:20 🗧
1) Overview	2) Break	down 3)	Advisers 4) De	alList	5) Time Se	ries	60	Calendar			
Offer Stage			Performance by					Performar	nce by Industr	У	
Stage Announc		t YoY (%) 7 -6.28	Region 21) Global		Value 12.85	† Perf.		Indus All	try	Value 12.858	Perf. (%)
11) Pending		-2.27	22) Asia Devel	oped	12.85	B	5.73 5.73	51) Finan	cial	4.878	11.47
12) Priced	580	-5.84	Australia		12.85	B	5.73	52) Basic	Materials	2.488	-16.10
13) Trading 14) Postpone								53) Indus	trial Imer Ncycl	1.678 1.528	5.25 19.56
15) Withdraw	wn (55) Energ 56) Utiliti	iner Neyet Iy	1.526	
16) Upcomin	าต 🖌							56) Utiliti		435.12M	B.56
17) Lock-up	Exp. (57) Comm	nunications	417.31M	l 2 <mark>4.16</mark>
7) View Full			Best Performing								
N	Announced	Tecuer Na	me		Size(M)	Туре		Offer Price	Last Close		Last Price
101)	01/28/2014	Bone Med	ical Ltd Natural Gas Ltd		3.36 7.17	Addl	T	.20	.018	4.40k 702,50	
					.90	Addl	Ť	.055	.38	590.91	.3
104)	01/07/2014	Triton Mir	ierals Ltd iopharma Ltd		1.43	Addl	Т		.38	578.57	
105) 106)	08/06/2013	Benited B	iopharma Ltd Natural Gas Ltd		3.80	Addl Addl	T	.275 .42	1.14	314.55 282.14	
107)	03/12/2014	My ATM H	oldings Ltd		.90	Addl	Ť	.04	.15	275.00	
108)	05/23/2014	Mosman (il & Gas Ltd		.59	Addl	T	10.00 .045	37.00	270.00 255.56	
	08/15/2013		M&A Advis	sor in	1.06 Your R	Addl			ind Out c		
3-BLOOMBERG	<u>08/15/2013</u> Who's t	he Top			Your R	egio					
3-BLOOMBERG CO F1 F2	08/15/2013 Who's t	he Top	SURVE QUOTE QUOTE MON		Your R	egio				20	
3-BLOOMBERG CO F1 F2 Capital Mar	08/15/2013 Who's t F3 F4 PRE rkets Menu *		surve quoτ quoτ μοκ SS M Equity + IPO +		Your R	egio				20	
3-BLOOMBERG 50 F1 F2 Capital Mar CHELP>	08/15/2013 Who's t F3 F4 PRU rkets Menu * for ex	T HELP MEMO SOUTHERN CRO planat	SURYE QUOTE QUOTE MON: IS M Equity · IPO · ion.	II NEWS MSG	Your R	PG FW	on?	F	ind Out c	Message	1 A €
3-BLOOMBERG co F1 F2 Capital Mar CHELPS 90 <go> t</go>	08/15/2013 Who's t F3 F4 PRU rkets Menu * for ex	n HELP MENO SOUTHERN (RO) Planat 95 <go></go>	surve quan quan max S M Equity • IPO • ion. for Advan	n News MsG	Your R	egic PGFW Menu	on?	F to Remov	ind Out c	Message	
3-BLOOMBERG CO F1 F2 Capital Mar CHELP> 90 <go> t <search></search></go>	08/15/2013 Who's t 18 14 PM rkets Nenu* for ex,	не Тор и нем southern cro planat 95 <go> 95) Ed</go>	SURVE QUON QUON MOX SM Equity · IPO · ion . for Advan- t Search	IT NEWS MSG Ced Se 96) Ac	Your R	egic PGFW Menu	on?	F to Remov	e Last F	Message	
3-BLOOMBERG co F1 F2 Capital Mar CHELPS 90 <go> t</go>	08/15/2013 Who's t B F4 Par rkets Menu* for ex o Save, Addl	He Top MEND SOUTHERN (RO) planat 95	surve quan quan max S M Equity • IPO • ion. for Advan	II NEWS MSG Ced Se 9() Ac Last 12	Your R	egic PGFW Menu	on?	F to Remov	ind Out c	Message ilter Equity (
3BLOOMBERG CO F1 F2 Capital Mar CAPIELP> 90 <go> t1 <search> Type © IPO Asia Pacific</search></go>	13 14 Par 13 14 Par 14 Par	IT HELP MEND SOUTHERN CROS Planat Placeo 95 Ed Rights a Develope	aawa quom quon woo M quity - IPO - ion. for Advan Announced d × Australia	n wews MsG ced Se 96) Ac Last 12	Your R	PG FW Menu 97	on?	F to Remov ttings	e Last F	Message ilter Equity (
3 BLOOMBERG co FL F2 Capital Mar Capital Mar Search> Search> Search> Stype 2 IPO Asia Pacific D Overview	13 14 Par 13 14 Par 14 Par	IT HELP MEND SOUTHERN CROS Planat Placeo 95 Ed Rights a Develope	suw quan quan wax S M Equity - IPO - ion. for Advan for Advan Announced d × Australia Advisers 4 Dec	II NEWS MSG Ced Se 96) Ac Last 12 al List	Your R	PG FW Menu 97	on?	to Remov ttings alendar	re Last F Deals 62	Message ilter Equity (
B+LOOMBERG Co F1 F2 Capital Mar	08/15/2013 Who's t P f4 per retes Menus for ex- co Save, Addl 2 Breake Count	n HELP HEM SOUTHERN (RO) 91 anat 95 Ed Rights a Develope iown 2 Yoy (%)	swer over over over over over over over ov	II NEWS MSG Ced Se 96) Ac Last 12 al List	Your R E MENU PC DA earch, < ctions - Months × 9 Time Set Value	PG FW Menu 97, Tries	on?) Se (%)	to Remov ttings alendar Performar Indus	re Last F Deals 62	Message illter Equity (2 y Value (
38LOOMBERG co ri r2 Capital Mar Capital Mar Schetter 90 <go> ti CSCartche CSCartche 1 Overview Offer Stage Stage Announce</go>	08/15/2013 Who's t Particle rkets Nenu* for extra Save, Addt × Asia 2 Breaket 62 Count 62	r HELP MEMO SOUTHERN (RO) PJ anat 95 <go> 95) Ed Rights Develope Iown 3 Yoy (%) 10.71</go>	sum ouan ouan max S M Equity + IPO + for Advant for Advant Announced d Australia Advisers + O De Performance by Region 20 clobal	II NEWS MSC Ced Se 90 Ac Last 12 alList Region	Your R Menths S Time Set 9.116	PG FW Menu 97, Tries	on?) Se (%)	to Remov ttings alendar Performar Indus All	e Last F Deals 62	Message ilter Equity (9.118	
 38100MECR6 co F1 F2 capital Mar Capital Mar<	08/15/2013 Who's t P f4 per retes Menus for ex- co Save, Addl 2 Breake Count	a HELD MEND SOUTHEAN CRO PJ anat 955-GG - 955-GG - 955-GG - 10,71 B Develope lown 3 Yoy (%) 10,71 30,00 18,00	swer over over over over over over over ov	II NEWS MSG Ced Se 96) Ac Last 12 3 al List Region oped	Your R E MENU PC DA earch, < ctions - Months × 9 Time Set Value	Menu 97, Perf. Perf.	on? Se	to Remov ttings alendar Performar Indus 50 Financ 50 Consu	re Last F Deals 62 nce by Industr try cial mer Ncycl	Message ilter Equity (2 y Valuet 9,11B 3,78B 2,628	A
3-8LOOMBERG CO F1 F2 → Capital Mar Capital Mar Capital Mar Comparison Capital Mar Capital Mar Capita	ra ra par rkets Henu * co Save, Addl 2 Break ed 622 13 59 47	A INC. Sector Constraints of the Constraint of t	swa ooon oon wax SM Equity · IPO · ion. for Advant t Search Announced d × Australia Advisers • 0 De Performance by Region 20 Global 22 Global	II NEWS MSG Ced Se 96) Ac Last 12 3 al List Region oped	Your R HENU PCEA earch, < tions • Months X 9 Time Set 9.116 9.116	Menu 97, Perf. Perf.	on?) Se (%) 19	to Remov titings alendar Performar All 51) Financ 51) Consu 51) Consu 51) Consu	re Last F Deals 62 Deals 62 Deals 62 Deals 62	Message illter Equity (9,118 3,788 2,628 870,65M	
380.00MECRG Go F1 F2 Capital Har	08/15/2013 Who's t rest Henus 1 For ex- o Save, Add 0 Breake Count count count count count count count count count count count count count count count count count count count count count count count count count count count count count count count count count count count count count count count count count count count count count count count count count count count count count count count count count count count count count count count count count count count count count count count count count count count count count count count count count count count count count count count count count count count count count count count count count count count count count count count count count count count count count count count count count count count count count count count count count count count count count count count count count count count count count count count count count count count count count count count count count count count count count count count count count count count count count count count count count count count count count count count count count count count count count count count count count count count count count count count count count count count count count count count count count count count count count count count count count count count count count count count count count count count count count count count count count count count count count count count count count count count count count count count count count count count count count count count count count count count count count count count count count count count count count count count count count count count count count count count count count count count count count count count count count count count count count count count count count count cou	Image: Non-State Non-State a Image: Non-State Non-State complexes Image: Non-State Non-State complexes Image: Non-State Image: Non-State complexes Image: Non-State Image: Non-State Vory (*)1 Image: Non-State Image: Non-State Vory (*)1 Image: Non-State Image: Non-State Image: Non-State Image: Non-State Ima	swa ooon oon wax SM Equity · IPO · ion. for Advant t Search Announced d × Australia Advisers • 0 De Performance by Region 20 Global 22 Global	II NEWS MSG Ced Se 96) Ac Last 12 3 al List Region oped	Your R HENU PCEA earch, < tions • Months X 9 Time Set 9.116 9.116	Menu 97, Perf. Perf.	on?) Se (%) 19	to Remov tttings Performar Indus S) Financ S) Consu S) Consu S) Indus	re Last F Deals 62 acce by Industr try cial mer Ncycl mer Cycl trial	Message ilter Equity (2 y Valuet 9.118 3.788 2.628 870.65M 815.70M	A &
38LOOMBERG co F1 Capital Mar Capital Mar Capital Mar Capital Mar Comparison Comp	08/15/2013 Who's t n ra ma for ex o Save, ■ Add 2 Break 2 Count 65 55 47 55 47 55 47 67 67 67 67 67 67 67 67 67 6	Image: Non-State Non-State a Image: Non-State Non-State complexes Image: Non-State Non-State complexes Image: Non-State Image: Non-State complexes Image: Non-State Image: Non-State Vory (*)1 Image: Non-State Image: Non-State Vory (*)1 Image: Non-State Image: Non-State Image: Non-State Image: Non-State Ima	swa ooon oon wax SM Equity · 1P0 · ion. for Advant t Search Announced d × Australia Advisers • 0 De Performance by Region 21 Global 22 Asia Develo	II NEWS MSG Ced Se 96) Ac Last 12 3 al List Region oped	Your R HENU PCEA earch, < tions • Months X 9 Time Set 9.116 9.116	Menu 97, Perf. Perf.	on?) Se (%) 19	to Remov tttings alendar Performar Indus 31 Finane 31 Consu 31 Con	re Last F Deals 62 Deals 62 De	Message illter Equity (9.118 3.788 2.628 870.65M 815.70M 641.00M	A
380.00MECRG Go F1 F2 Capital Har	08/15/2013 Who's t n ra ma for ex o Save, ■ Add 2 Break 2 Count 65 55 47 55 47 55 47 67 67 67 67 67 67 67 67 67 6	Image: Non-State Non-State a Image: Non-State Non-State complexes Image: Non-State Non-State complexes Image: Non-State Image: Non-State complexes Image: Non-State Image: Non-State Vory (*)1 Image: Non-State Image: Non-State Vory (*)1 Image: Non-State Image: Non-State Image: Non-State Image: Non-State Ima	swa ooon oon wax SM Equity · 1P0 · ion. for Advant t Search Announced d × Australia Advisers • 0 De Performance by Region 21 Global 22 Asia Develo	II NEWS MSG Ced Se 96) Ac Last 12 3 al List Region oped	Your R HENU PCEA earch, < tions • Months X 9 Time Set 9.116 9.116	Menu 97, Perf. Perf.	on?) Se (%) 19	to Remov tttings Performar Indus S) Financ S) Consu S) Consu S) Indus	re Last F Deals 62 Deals 62 De	Message ilter Equity (2 y Valuet 9.118 3.788 2.628 870.65M 815.70M	A A C C C C C C C C C C C C C C C C C C C C C C C C C C C C C C C C C C C C C C C C C C C C C C C C C C C C C C C C C C C C C C C C C C C C C C C C C C C C C C C C C C C C C C C C C C C C C C C C C C C C C C C C C C C C C C C C C C C C C C C C C C C C C C C C C C C C C C C C C C C C C C C C C C C C C C C C C C C C C C C C C C C C C C C C C C C C C C C C C C C C C C C C C C C C C C C C C C C C C C C C C C C C C C C C C C C C C C C C C C C C C C C C C C C C C C C C C C C C C C C C C C C C C C C C C C C C C C C C C C C C C C C C C C C C C C C C C C C C C C C C C C C C C C C C C C C C C C C C C C C C C C C C C C C C C C C C C C C C C C C C C C C C C C C C C C C C C C C C C C C
 38LOOMECRG F1 F2 Capital Har Capital Har Capital Har Capital Har Capital Har Capital Har Stage Trading Priced Pric	08/15/2013 Who's t Image: state sta	Intel Intel Intel a intel Intel Intel scouthern couthern couthern couthern scouthern couthern couthern couthern couthern scouthern couthern	surva quan quan yuor S M Equity - 1P0 - ion . for Advan t Search Announced d Australia Advisers 4 Des Performance by Region 2) Global 2) Asia Devak Australia	II NEWS NSC Ced Se 90 Ac Last 12 at List Region	Your R HENU PCEA earch, < tions • Months X 9 Time Set 9.116 9.116	Menu 97, Perf. Perf.	on?) Se (%) 19	to Remov tttings alendar Performar Indus 31 Finane 31 Consu 31 Con	re Last F Deals 62 Deals 62 De	Message ilter Equity (2 y Valuet 9.118 3.788 2.628 870.65M 815.70M 641.00M 264.67M	A A C C C C C C C C C C C C C C C C C C C C C C C C C C C C C C C C C C C C C C C C C C C C C C C C C C C C C C C C C C C C C C C C C C C C C C C C C C C C C C C C C C C C C C C C C C C C C C C C C C C C C C C C C C C C C C C C C C C C C C C C C C C C C C C C C C C C C C C C C C C C C C C C C C C C C C C C C C C C C C C C C C C C C C C C C C C C C C C C C C C C C C C C C C C C C C C C C C C C C C C C C C C C C C C C C C C C C C C C C C C C C C C C C C C C C C C C C C C C C C C C C C C C C C C C C C C C C C C C C C C C C C C C C C C C C C C C C C C C C C C C C C C C C C C C C C C C C C C C C C C C C C C C C C C C C C C C C C C C C C C C C C C C C C C C C C C C C C C C C C C
	08/15/2013 Image: State Sta	Intel Intel a intel Intel scouthern couthern couthern scouthern couthern couthern 955 Go scouthern 955 Go scouthern 10 711 scouthern 10 10 711 30 10 713 10 713 scouthern 10 713 scouthern 10 -66 scouthern 10 -66 scouthern 10 -66 scouthern 10 -66 scouthern	surva Quan Quan Yuor S M Equity - 1P0 - ion . for Advan t Search Announced d Australia Advisers Que Performance by Region 20 Global 20 Aria Devok Australia	II WWS MG Ceed Se 90 Ac Last 12 3 alList Region oped	Your R Mass from Control of the set Size(M)	Menu Menu 97, Perf, 3 1 3 1) Se (%) (%)	to Remov titings alendar Performar Indus S) Financ All S) Comsu S) Consu S) Consu S) Consu S) Consu S) Consu S) Consu S) Techn S) Techn S) Techn S) Techn S) Techn S) Techn S) Techn S) Techn	re Last F Deals 62 Deals 62 De	Message ilter Equity (2 y Valuet 9,118 3,788 2,628 8,70,654 8,15,704 6,41,004 8,15,704 6,41,004 8,15,704 6,41,004 7,5,274 Part. (%) (A A C C C C C C C C C C C C C C C C C C C C C C C C C C C C C C C C C C C C C C C C C C C C C C C C C C C C C C C C C C C C C C C C C C C C C C C C C C C C C C C C C C C C C C C C C C C C C C C C C C C C C C C C C C C C C C C C C C C C C C C C C C C C C C C C C C C C C C C C C C C C C C C C C C C C C C C C C C C C C C C C C C C C C C C C C C C C C C C C C C C C C C C C C C C C C C C C C C C C C C C C C C C C C C C C C C C C C C C C C C C C C C C C C C C C C C C C C C C C C C C C C C C C C C C C C C C C C C C C C C C C C C C C C C C C C C C C C C C C C C C C C C C C C C C C C C C C C C C C C C C C C C C C C C C C C C C C C C C C C C C C C C C C C C C C C C C C C C C C C C C
3-BLOOMBERIG Co F1 F2 Capital Mar Capital Mar Capital Mar Capital Mar Content Market	08/15/2013 Para and a second	Inter Inter Inter a Inter Inter Inter a Inter Inter Inter a Inter Inter Inter b Inter Inter Inter c Inter Inter Inter	swer over geen week S M Equity · 1P0 · ion. for Advane (t Search Announced Announced Advisers Australia Advisers 20 Gobal 22 Acbal 23 Gobal 23 Australia Best Performing me ent Resources Lt	II WWS MG Ceed Se 90 Ac Last 12 3 alList Region oped	Your R a Mon Monte Control of the second Montes Value 9.116 9.116 9.116 9.116 9.116 9.116	egic rerv Menu 97/ Perf. 3 11 3 11	0 C (%) 19 19 19 5 T	alendar Performar Indus 30 Consu 30 Con	re Last F Deals 62 Deals 62 De	Message ilter Equity C y Veluer 9.118 3.788 2.628 870.65M 815.70M 641.00M 244.67M 75.27M Perf. (%) f	A
300.00MBCRG Go F1 72 Capital Har Capi	08/15/2013 Who's t 10 f4 mm restrict femme 10 for ex- 0 Save, 10 for ex- 0 Save, 10 for ex- 10 for ex-	Image Masses a image Masses southHERN CROS point masses point masses point	sum quan quan yan S M Equity - 190 - ion. for Advanced Announced Announced Advisers 4 Dec Performance by Region 21) Global 22) Asis Develo Australia Advisers to develo Australia asst Performing me ent Resources Ltd	II WWS MG Ceed Se 90 Ac Last 12 3 alList Region oped	Your R state from state from state from your from	Menu 977 97 1 Perf. 3 1 3 1 3 1 1 3 1 1 1 1 1 1 1 1 1 1 1 1	0 C (%) 19 19 19 19 19 19 17 T T T T T T T T T T T T T T T T T T T T T T T T T T T T T T T T T T T T T T T T T T T T T T T T T T T T T T T T T T T T T T T T T T T T T T T T T T T T T T T T T T T T T T T T T T T T T T T T T T T T T T T T T T T T T T T T T T T T T T T T T T T T T T T T T T T T T T T T T T T T T T T T T T T T T T T T T T T T T T T T T T T T T T T T T T T T T T T T T T T T T T T T T T T T T T T T T T T T T T T T T T T T T T T T T T T T T T T T T T	alendar Performar Att 3) Finance 3) Consu 3) Consu	re Last F Deals 62 Deals 62 De	Message ilter Equity (2 y valuef 9,118 3,788 2,628 8,70,634 8,15,704 6,41,004 8,15,704 6,41,004 8,15,704 6,41,004 7,5,274 Perf. (%) f 500,00 362,50 362,50	A € () () () () () () () () () () () () () (
38LUOMEER6 col F1 F2 Capital Har Capital	08/15/2013 Who's t 19/16/2013 Who's t 10/16/2014 10/16/2014 10/16/2014 10/16/2014 10/16/2014 10/16/2014 10/16/2014 10/16/2014 10/16/2014 10/16/2014 10/16/2014 10/16/2014 10/16/2014 10/16/2014 10/16/2014 10/16/2014 10/16/2014 10/16/2014 10/16/2014 10/16/2014 10/16/2014 10/16/2014 10/16/2014 10/16/2014 10/16/2014 10/16/2014 10/16/2014 10/16/2014 10/16/2014 10/16/2014 10/16/2014 10/16/2014 10/16/2014 10/16/2014 10/16/2014 10/16/2014 10/16/2014 10/16/2014 10/16/2014 10/16/2014 10/16/2014 10/16/2014 10/16/2014 10/16/2014 10/16/2014 10/16/2014 10/16/2014 10/16/2014 10/16/2014 10/16/2014 10/16/2014 10/16/2014 10/16/2014 10/16/2014 10/16/2014 10/16/2014 10/16/2014 10/16/2014 10/16/2014 10/16/2014 10/16/2014 10/16/2014 10/16/2014 10/16/2014 10/16/2014 10/16/2014 10/16/2014 10/16/2014 10/16/2014 10/16/2014 10/16/2014 10/16/2014 10/16/2014 10/16/2014 10/16/2014 10/16/2014 10/16/2014 10/16/2014 10/16/2014 10/16/2014 10/16/2014 10/16/2014 10/16/2014 10/16/2014 10/16/2014 10/16/2014 10/16/2014 10/16/2014 10/16/2014 10/16/2014 10/16/2014 10/16/2014 10/16/2014 10/16/2014 10/16/2014 10/16/2014 10/16/2014 10/16/2014 10/16/2014 10/16/2014 10/16/2014 10/16/2014 10/16/2014 10/16/2014 10/16/2014 10/16/2014 10/16/2014 10/16/2014 10/16/2014 10/16/2014 10/16/2014 10/16/2014 10/16/2014 10/16/2014 10/16/2014 10/16/2014 10/16/2014 10/16/2014 10/16/2014 10/16/2014 10/16/2014 10/16/2014 10/16/2014 10/16/2014 10/16/2014 10/16/2014 10/16/2014 10/16/2014 10/16/2014 10/16/2014 10/16/2014 10/16/2014 10/16/2014 10/16/2014 10/16/2014 10/16/2014 10/16/2014 10/16/2014 10/16/2014 10/16/2014 10/16/2014 10/16/2014 10/16/2014 10/16/2014 10/16/2014 10/16/2014 10/16/2014 10/16/2014 10/16/2014 10/16/2014 10/16/2014 10/16/2014 10/16/2014 10/16/2014 10/16/2014 10/16/2014 10/16/2014 10/16/2014 10/16/2014 10/16/2014 10/16/2014 10/16/2014 10/16/2014 10/16/2014 10/16/2014 10/16/2014 10/16/2014	A HEAD PRODUCTION OF THE PRODUCT OF	suux quan quan yax S M Equity · 1P0 · ion . for Advanc t Search Announced d × Australia Advisers • 0 De Performance by Region 20 Global 20 Global 22 Global 22 Global 22 Global 23 Astralia Australia	II WWS MG Ceed Se 90 Ac Last 12 3 alList Region oped	Your R a Mow Mount ctions - Montes) Time See Value 9.116 9.116 9.116 9.116 9.116 9.116 9.116 9.116 9.116	egic rerv Menu 97/ Perf. 3 11 3 11	0 C (%) 19 19 19 5 T	alendar Performar Indus 30 Consu 30 Con	re Last F Deals 62 Deals 62 De	Message ilter Equity C y Veluer 9.118 3.788 2.628 870.65M 815.70M 641.00M 244.67M 75.27M Perf. (%) f	A A C C C C C C C C C C C C C C C C C C C C C C C C C C C C C C C C C C C C C C C C C C C C C C C C C C C C C C C C C C C C C C C C C C C C C C C C C C C C C C C C C C C C C C C C C C C C C C C C C C C C C C C C C C C C C C C C C C C C C C C C C C C C C C C C C C C C C C C C C C C C C C C C C C C C C C C C C C C C C C C C C C C C C C C C C C C C C C C C C C C C C C C C C C C C C C C C C C C C C C C C C C C C C C C C C C C C C C C C C C C C C C C C C C C C C C C C C C C C C C C C C C C C C C C C C C C C C C C C C C C C C C C C C C C C C C C C C C C C C C C C C C C C C C C C C C C C C C C C C C C C C C C C C C C C C C C C C C C C C C C C C C C C C C C C C C C C C C C C C C C
38LUOMEER6 col F1 F2 Capital Har Capital	08/15/2013 Who's t 19/16/2013 Who's t 10/16/2014 10/16/2014 10/16/2014 10/16/2014 10/16/2014 10/16/2014 10/16/2014 10/16/2014 10/16/2014 10/16/2014 10/16/2014 10/16/2014 10/16/2014 10/16/2014 10/16/2014 10/16/2014 10/16/2014 10/16/2014 10/16/2014 10/16/2014 10/16/2014 10/16/2014 10/16/2014 10/16/2014 10/16/2014 10/16/2014 10/16/2014 10/16/2014 10/16/2014 10/16/2014 10/16/2014 10/16/2014 10/16/2014 10/16/2014 10/16/2014 10/16/2014 10/16/2014 10/16/2014 10/16/2014 10/16/2014 10/16/2014 10/16/2014 10/16/2014 10/16/2014 10/16/2014 10/16/2014 10/16/2014 10/16/2014 10/16/2014 10/16/2014 10/16/2014 10/16/2014 10/16/2014 10/16/2014 10/16/2014 10/16/2014 10/16/2014 10/16/2014 10/16/2014 10/16/2014 10/16/2014 10/16/2014 10/16/2014 10/16/2014 10/16/2014 10/16/2014 10/16/2014 10/16/2014 10/16/2014 10/16/2014 10/16/2014 10/16/2014 10/16/2014 10/16/2014 10/16/2014 10/16/2014 10/16/2014 10/16/2014 10/16/2014 10/16/2014 10/16/2014 10/16/2014 10/16/2014 10/16/2014 10/16/2014 10/16/2014 10/16/2014 10/16/2014 10/16/2014 10/16/2014 10/16/2014 10/16/2014 10/16/2014 10/16/2014 10/16/2014 10/16/2014 10/16/2014 10/16/2014 10/16/2014 10/16/2014 10/16/2014 10/16/2014 10/16/2014 10/16/2014 10/16/2014 10/16/2014 10/16/2014 10/16/2014 10/16/2014 10/16/2014 10/16/2014 10/16/2014 10/16/2014 10/16/2014 10/16/2014 10/16/2014 10/16/2014 10/16/2014 10/16/2014 10/16/2014 10/16/2014 10/16/2014 10/16/2014 10/16/2014 10/16/2014 10/16/2014 10/16/2014 10/16/2014 10/16/2014 10/16/2014 10/16/2014 10/16/2014 10/16/2014 10/16/2014 10/16/2014 10/16/2014 10/16/2014 10/16/2014 10/16/2014 10/16/2014 10/16/2014 10/16/2014 10/16/2014 10/16/2014 10/16/2014 10/16/2014 10/16/2014 10/16/2014 10/16/2014 10/16/2014 10/16/2014 10/16/2014 10/16/2014 10/16/2014 10/16/2014 10/16/2014 10/16/2014 10/16/2014 10/16/2014 10/16/2014 10/16/2014 10/16/2014 10/16/2014 10/16/2014 10/16/2014 10/16/2014 10/16/2014	A HEAD PRODUCTION OF THE PRODUCT OF	suux quan quan yax S M Equity · 1P0 · ion . for Advanc t Search Announced d × Australia Advisers • 0 De Performance by Region 20 Global 20 Global 22 Global 22 Global 22 Global 23 Astralia Australia	II WWS MG Ceed Se 90 Ac Last 12 3 alList Region oped	Your R a Mon Provide Search, < ctions - Montes Montes Montes Size(M) 1 3.114 9.111 9.111 9.111 9.111 9.111 9.111 9.111 9.111 9.111 9.111 9.111 9.111 9.111 9.111 9.111 9.111 9.111 9.111 9.111 9.111 9.111 9.111 9.111 9.111 9.111 9.111 9.111 9.111 9.111 9.111 9.111 9.111 9.111 9.111 9.111 9.111 9.111 9.111 9.111 9.111 9.111 9.111 9.111 9.111 9.111 9.111 9.111 9.111 9.111 9.111 9.111 9.111 9.111 9.111 9.111 9.111 9.111 9.111 9.111 9.111 9.111 9.111 9.111 9.111 9.111 9.111 9.111 9.111 9.111 9.111 9.111 9.111 9.111 9.111 9.111 9.111 9.111 9.111 9.111 9.111 9.111 9.111 9.111 9.111 9.111 9.111 9.111 9.111 9.111 9.111 9.111 9.111 9.111 9.111 9.111 9.111 9.111 9.111 9.111 9.111 9.111 9.111 9.111 9.111 9.111 9.111 9.111 9.111 9.111 9.111 9.111 9.111 9.111 9.111 9.111 9.111 9.111 9.111 9.111 9.111 9.111 9.111 9.111 9.111 9.111 9.111 9.111 9.111 9.111 9.111 9.111 9.111 9.111 9.111 9.111 9.111 9.111 9.111 9.111 9.111 9.111 9.111 9.111 9.111 9.111 9.111 9.111 9.111 9.111 9.111 9.111 9.111 9.111 9.111 9.111 9.111 9.111 9.111 9.111 9.111 9.111 9.111 9.111 9.111 9.111 9.111 9.111 9.111 9.111 9.111 9.111 9.111 9.111 9.111 9.111 9.111 9.111 9.111 9.111 9.111 9.111 9.111 9.111 9.111 9.111 9.111 9.111 9.111 9.111 9.111 9.111 9.111 9.111 9.111 9.111 9.111 9.111 9.111 9.111 9.111 9.111 9.111 9.111 9.111 9.111 9.111 9.111 9.111 9.111 9.111 9.111 9.111 9.111 9.111 9.111 9.111 9.111 9.111 9.111 9.111 9.111 9.111 9.111 9.111 9.111 9.111 9.111 9.111 9.111 9.111 9.111 9.111 9.111 9.111 9.111 9.111 9.111 9.111 9.111 9.111 9.111 9.111 9.111 9.111 9.111 9.111 9.111 9.111 9.111 9.111 9.111 9.111 9.111 9.111 9.111 9.111 9.111 9.111 9.111 9.111 9.111 9.111 9.111 9.111 9.111 9.111 9.111 9.111 9.111 9.111 9.111 9.1111 9.111 9.111 9.1111 9.111 9.111 9.111 9.111 9.111	Menu 977 Tries I Perf. 3 11 3 11 3 11 190 190 190 190 190 190	> 1 > 5 0 C (%) 19 19 19 19 19 19	alendar Performar Si Consu Si Con	e Last F Deals 62 Deals 62 Dea	Message ilter Equity 0 2 y valuet 9.118 3.788 2.628 870.65M 815.70M 641.00M 641.00M 641.00M 641.00M 641.00M 641.00M 641.00M 641.00M 641.00M 641.00M 641.00M 641.00M 641.00M 641.00M 641.00M 641.00M 641.00M 641.00M 641.00M 641.00M 641.00M 641.00M 641.00M 641.00M 641.00M 641.00M 641.00M 641.00M 641.00M 641.00M 641.00M 641.00M 641.00M 641.00M 641.00M 641.00M 641.00M 641.00M 641.00M 641.00M 641.00M 641.00M 641.00M 641.00M 641.00M 641.00M 641.00M 641.00M 641.00M 641.00M 641.00M 641.00M 641.00M 641.00M 641.00M 641.00M 641.00M 641.00M 640.00M 840.00M 840.00M 840.00M 840.00M 840.00M 840.00M 840.00M 840.00M 840.00M 840.00M 840.00M 840.00M 840.00M 840.00M 840.00M 840.00M 840.00M 840.00M 840.00M 840.00M 840.00M 840.00M 840.00M 840.00M 840.00M 840.00M 840.00M 840.00M 840.00M 840.00M 840.00M 840.00M 840.00M 840.00M 840.00M 840.00M 840.00M 840.00M 840.00M 840.00M 840.00M 840.00M 840.00M 840.00M 840.00M 840.00M 840.00M 840.00M 840.00M 840.00M 840.00M 840.00M 840.00M 840.00M 840.00M 840.00M 840.00M 840.00M 840.00M 840.00M 840.00M 840.00M 840.00M 840.00M 840.00M 840.00M 840.00M 840.00M 840.00M 840.00M 840.00M 840.00M 840.00M 840.00M 840.00M 840.00M 840.00M 840.00M 840.00M 840.00M 840.00M 840.00M 840.00M 840.00M 840.00M 840.00M 840.00M 840.00M 840.00M 840.00M 840.00M 840.00M 840.00M 840.00M 840.00M 840.00M 840.00M 840.00M 840.00M 840.00M 840.00M 840.00M 840.00M 840.00M 840.00M 840.00M 840.00M 840.00M 840.00M 840.00M 840.00M 840.00M 840.00M 840.00M 840.00M 840.00M 840.00M 840.00M 840.00M 840.00M 840.00M 840.00M 840.00M 840.00M 840.00M 840.00M 840.00M 840.00M 840.00M 840.00M 840.00M 840.00M 840.00M 840.00M 840.00M 840.00M 840.00M 840.00M 840.00M 840.00M 840.00M 840.00M 840.00M 840.00M 840.00M 840.00M 840.00M 840.00M 840.00M 840.00M 840.00M 840.00M 840.00M 840.00M 840.00M 840.00M 840.00M 840.00M 840.00M 840.0	A A C C C C C C C C C C C C C C C C C C C C C C C C C C C C C C C C C C C C C C C C C C C C C C C C C C C C C C C C C C C C C C C C C C C C C C C C C C C C C C C C C C C C C C C C C C C C C C C C C C C C C C C C C C C C C C C C C C C C C C C C C C C C C C C C C C C C C C C C C C C C C C C C C C C C C C C C C C C C C C C C C C C C C C C C C C C C C C C C C C C C C C C C C C C C C C C C C C C C C C C C C C C C C C C C C C C C C C C C C C C C C C C C C C C C C C C C C C C C C C C C C C C C C C C C C C C C C C C C C C C C C C C C C C C C C C C C C C C C C C C C C C C C C C C C C C C C C C C C C C C C C C C C C C C C C C C C C C C C C C C C C C C C C C C C C C C C C C C C C C C
38LUOMEER6 col F1 F2 Capital Har Capital	08/15/2013 Who's t 19/16/2013 Who's t 10/16/2014 10/16/2014 10/16/2014 10/16/2014 10/16/2014 10/16/2014 10/16/2014 10/16/2014 10/16/2014 10/16/2014 10/16/2014 10/16/2014 10/16/2014 10/16/2014 10/16/2014 10/16/2014 10/16/2014 10/16/2014 10/16/2014 10/16/2014 10/16/2014 10/16/2014 10/16/2014 10/16/2014 10/16/2014 10/16/2014 10/16/2014 10/16/2014 10/16/2014 10/16/2014 10/16/2014 10/16/2014 10/16/2014 10/16/2014 10/16/2014 10/16/2014 10/16/2014 10/16/2014 10/16/2014 10/16/2014 10/16/2014 10/16/2014 10/16/2014 10/16/2014 10/16/2014 10/16/2014 10/16/2014 10/16/2014 10/16/2014 10/16/2014 10/16/2014 10/16/2014 10/16/2014 10/16/2014 10/16/2014 10/16/2014 10/16/2014 10/16/2014 10/16/2014 10/16/2014 10/16/2014 10/16/2014 10/16/2014 10/16/2014 10/16/2014 10/16/2014 10/16/2014 10/16/2014 10/16/2014 10/16/2014 10/16/2014 10/16/2014 10/16/2014 10/16/2014 10/16/2014 10/16/2014 10/16/2014 10/16/2014 10/16/2014 10/16/2014 10/16/2014 10/16/2014 10/16/2014 10/16/2014 10/16/2014 10/16/2014 10/16/2014 10/16/2014 10/16/2014 10/16/2014 10/16/2014 10/16/2014 10/16/2014 10/16/2014 10/16/2014 10/16/2014 10/16/2014 10/16/2014 10/16/2014 10/16/2014 10/16/2014 10/16/2014 10/16/2014 10/16/2014 10/16/2014 10/16/2014 10/16/2014 10/16/2014 10/16/2014 10/16/2014 10/16/2014 10/16/2014 10/16/2014 10/16/2014 10/16/2014 10/16/2014 10/16/2014 10/16/2014 10/16/2014 10/16/2014 10/16/2014 10/16/2014 10/16/2014 10/16/2014 10/16/2014 10/16/2014 10/16/2014 10/16/2014 10/16/2014 10/16/2014 10/16/2014 10/16/2014 10/16/2014 10/16/2014 10/16/2014 10/16/2014 10/16/2014 10/16/2014 10/16/2014 10/16/2014 10/16/2014 10/16/2014 10/16/2014 10/16/2014 10/16/2014 10/16/2014 10/16/2014 10/16/2014 10/16/2014 10/16/2014 10/16/2014 10/16/2014 10/16/2014 10/16/2014 10/16/2014 10/16/2014 10/16/2014 10/16/2014 10/16/2014 10/16/2014 10/16/2014 10/16/2014 10/16/2014 10/16/2014 10/16/2014 10/16/2014 10/16/2014	A HEAD PRODUCTION OF THE PRODUCT OF	suux quan quan yax S M Equity · 1P0 · ion . for Advanc t Search Announced d × Australia Advisers • 0 De Performance by Region 20 Global 20 Global 22 Global 22 Global 22 Global 23 Astralia Australia	II WWS MG Ceed Se 90 Ac Last 12 3 alList Region oped	Your R Sarch, < tions → Months Yakes Yakes Yakes Yakes Size(M) 1 3.14 3.14 3.14 3.14 3.14 3.14 3.14 3.14 3.14 3.14 3.14 3.14 3.14 3.14 3.14 3.14 3.14 3.14 3.14 3.14 3.14 3.14 3.14 3.14 3.14 3.14 3.14 3.14 3.14 3.14 3.14 3.14 3.14 3.14 3.14 3.14 3.14 3.14 3.14 3.14 3.14 3.14 3.14 3.14 3.14 3.14 3.14 3.14 3.14 3.14 3.14 3.14 3.14 3.14 3.14 3.14 3.14 3.14 3.14 3.14 3.14 3.14 3.14 3.14 3.14 3.14 3.14 3.14 3.14 3.14 3.14 3.14 3.14 3.14 3.14 3.14 3.14 3.14 3.14 3.14 3.14 3.14 3.14 3.14 3.14 3.14 3.14 3.14 3.14 3.14 3.14 3.14 3.14 3.14 3.14 3.14 3.14 3.14 3.14 3.14 3.14 3.14 3.14 3.14 3.14 3.14 3.14 3.14 3.14 3.14 3.14 3.14 3.14 3.14 3.14 3.14 3.14 3.14 3.14 3.14 3.14 3.14 3.14 3.14 3.14 3.14 3.14 3.14 3.14 3.14 3.14 3.14 3.14 3.14 3.24 3.25 3.45 3.45 3.45 3.45 3.45 3.45 3.45 3.45 3.45 3.45 3.45 3.45 3.45 3.45 3.45 3.45 3.45 3.45 3.45 3.45 3.45 3.45 3.45 3.45 3.45 3.45 3.45 3.45 3.45 3.45 3.45 3.45 3.45 3.45 3.45 3.45 3.45 3.45 3.45 3.45 3.45 3.45 3.45 3.45 3.45 3.45 3.45 3.45 3.45 3.45 3.45 3.45 3.45 3.45 3.45 3.45 3.45 3.45 3.45 3.45 3.45 3.45 3.45 3.45 3.45 3.45 3.45 3.45 3.45 3.45 3.45 3.45 3.45 3.45 3.45 3.45 3.45 3.45 3.45 3.45 3.45 3.45 3.45 3.45 3.45 3.45 3.45 3.45 3.45 3.45 3.45 3.45 3.45 3.45 3.45 3.45 3.45 3.45 3.45 3.45 3.45 3.45 3.45 3.45 3.45 3.45 3.45 3.45 3.45 3.45 3.45 3.45 3.45 3.45 3.45 3.45 3.45 3.45 3.45 3.45 3.45 3.45 3.45 3.45 3.45 3.45 3.45 3.45 3.45 3.45 3.45 3.45 3.45 3.45 3.45 3.45 3.45 3.45 3.45 3.45 3.45 3.45 3.45 3.45 3.45 3.45 3.45 3.45 3.45 3.45 3.45 3.45 3.45 3.45 3.45 3.45 3.45 3.45 3.45 3.45 3.45 3.45 3.45 3.45 3.45 3.45 3.45 3.45 3.45 3.45 3.45 3.45 3.45 3.45 3.45 3.45 3.45 3.45 3.45 3.45 3.45 3.45 3.45 3.45 3.45 3.45 3.45 3.45 3.45 3.45 3.45 3.45 3.4	Menu 97 97 1 Perf. 3 1 1 1 1 1 1 1 1 1 1 1 1 1 1 1 1 1 1 1	 A 1 A 2 A 2 A 2 A 2 A 3 A 4 A 4	to Remov ttings alendar Performar Indus 31 Finand 31 Finand 31 Fonter 30 Fon	re Last F Deals 62 Deals 63 Deals 63 De	Message ilter Equity (2 y value f 9,118 3,268 8,70,658 8,15,704 641,004 8,15,704 641,004 8,15,704 641,004 8,268 8,268 8,268 8,268 8,268 8,268 8,268 8,268 8,268 8,268 8,268 8,268 8,268 8,268 8,268 8,268 8,268 8,268 8,268 8,268 8,268 8,268 8,268 8,268 8,268 8,268 8,268 8,268 8,268 8,268 8,268 8,268 8,268 8,268 8,268 8,268 8,268 8,268 8,268 8,268 8,268 8,268 8,268 8,268 8,268 8,268 8,268 8,268 8,268 8,268 8,268 8,268 8,268 8,268 8,268 8,268 8,268 8,268 8,268 8,268 8,268 8,268 8,268 8,268 8,268 8,268 8,268 8,268 8,268 8,268 8,278 8,278 8,278 8,278 8,278 8,278 8,278 8,278 8,278 8,278 8,278 8,278 8,278 8,278 8,278 8,278 8,278 8,278 8,278 8,278 8,278 8,278 8,278 8,278 8,278 8,278 8,278 8,278 8,278 8,278 8,278 8,278 8,278 8,278 8,278 8,278 8,278 8,278 8,278 8,278 8,278 8,278 8,278 8,278 8,278 8,278 8,278 8,278 8,278 8,278 8,278 8,278 8,278 8,278 8,278 8,278 8,278 8,278 8,278 8,278 8,278 8,278 8,278 8,278 8,278 8,278 8,278 8,278 8,278 8,278 8,278 8,278 8,278 8,278 8,278 8,278 8,278 8,278 8,278 8,278 8,278 8,278 8,278 8,278 8,278 8,278 8,278 8,278 8,278 8,278 8,278 8,278 8,278 8,278 8,278 8,278 8,278 8,278 8,278 8,278 8,278 8,278 8,278 8,278 8,278 8,278 8,278 8,278 8,278 8,278 8,278 8,278 8,278 8,278 8,278 8,278 8,278 8,278 8,278 8,278 8,278 8,278 8,278 8,278 8,278 8,278 8,278 8,278 8,278 8,278 8,278 8,278 8,278 8,278 8,278 8,278 8,278 8,278 8,278 8,278 8,278 8,278 8,278 8,278 8,278 8,278 8,278 8,278 8,278 8,278 8,278 8,278 8,278 8,278 8,278 8,278 8,278 8,278 8,278 8,278 8,278 8,278 8,278 8,278 8,278 8,278 8,278 8,278 8,278 8,278 8,278 8,278 8,278 8,278 8,278 8,278 8,278 8,278 8,278 8,278 8,278 8,278 8,278 8,278 8,278 8,278 8,278 8,278 8,278 8,278 8,278 8,278 8,278 8,278 8,278 8,278 8,278 8,278 8,278 8,278 8,278 8,278 8,278 8,278 8,278	A A A A A A A A A A A A A A A A A A A A A A A A A A A A A A A A A A A A A A A A A A A A A A A A A A A A A A A A A A A A A A A A A A A A A A A A A A A A A A A A A A A A A A A A A A A A A A A A A A A A A A A A A A A A A A A A A A A A A A A A A A A A A A A A A A A A A A A A A A A A A A A A A A A A A A A A A A A A A A A A A A A A A A A A A A A A A A A A A A A A A A A A A A A A A A A A A A A A A A A A A A A A A A A A A A A A A A A A A A A A A A A A A A A A A A A A A A A A A A A A A A A A A A A A A A A A A A A A A A A A A A A A A A A A A A A A A A A A A A A A A A A A A A A A A A A A A A A A A A A A A A A A A A A A A A A A A A A A A A A A A A A A A A A A A A A A A A A A A A A A
 JOLONNERAG Capital Mar C	08/15/2013 Who's t rats Henus' for ex o Save, ■ Addt 2 Breake ed Corr Corr Asia 2 Breake Corr Corr Corr Corr Corr Corr Corr Corr Corr Corr Corr Corr Corr Corr Corr Corr Corr Corr Corr Corr Corr Corr Corr Corr Corr Corr Corr Corr Corr Corr Corr Corr Corr Corr Corr Corr Corr Corr Corr Corr Corr Corr Corr Corr Corr Corr Corr Corr Corr Corr Corr Corr Corr Corr Corr Corr Corr Corr Corr Corr Corr Corr Corr Corr Corr Corr Corr Corr Corr Corr Corr Corr Corr Corr Corr Corr Corr Corr Corr Corr Corr Corr Corr Corr Corr Corr Corr Corr Corr Corr Corr Corr Corr Corr Corr Corr Corr Corr Corr Corr Corr Corr Corr Corr Corr Corr Corr Corr Corr Corr Corr Corr Corr Corr Corr Corr Corr Corr Corr Corr Corr Corr Corr Corr Corr Corr Corr Corr Corr Corr Corr Corr Corr Corr Corr Corr Corr Corr Corr Corr Corr Corr Corr Corr Corr Corr Corr Corr Corr Corr Corr Corr Corr Corr Corr Corr Corr Corr Corr Corr Corr Corr Corr Corr Corr Corr Corr Corr Corr Corr Corr Corr Corr Corr Corr Corr Corr Corr Corr Corr Corr Corr Corr Corr Corr Corr Corr Corr Corr Corr Corr Corr Corr Corr Corr Corr Corr Corr Corr Corr Corr Corr Corr Corr Corr Corr Corr Corr Corr Corr Corr Corr Corr Corr Corr Corr Corr Corr Corr Corr Corr Corr Corr Corr Corr Corr Corr Corr Corr Corr Corr Corr Corr Corr Corr Corr Corr Corr Corr Corr Corr Corr Corr Corr Corr Corr Corr Corr Corr Corr Corr Corr Corr Corr Corr Corr Corr Corr Corr Corr Corr Corr Corr Corr Corr Corr Corr Corr Corr Corr Corr Corr Corr Corr Corr Corr Corr Corr Corr Corr Corr Corr Corr Corr Corr Corr Corr Corr Corr Corr Corr Corr Corr Corr Corr Corr Corr Corr Corr Corr Corr Corr Corr Corr Corr Corr Corr Corr Corr Corr Corr Corr Corr Corr Corr Corr Corr Corr Corr Corr Corr Corr Corr Corr C	he Top he Top building of the second building of th	suux quan quan yax S M Equity · 1P0 · ion . for Advanc t Search Announced d × Australia Advisers • 0 De Performance by Region 20 Global 20 Global 22 Global 22 Global 22 Global 23 Astralia Australia	II WWS MG Ceed Se 90 Ac Last 12 3 alList Region oped	Your R a Mon Provide Search, < ctions - Montes Montes Montes Size(M) 1 3.114 9.111 9.111 9.111 9.111 9.111 9.111 9.111 9.111 9.111 9.111 9.111 9.111 9.111 9.111 9.111 9.111 9.111 9.111 9.111 9.111 9.111 9.111 9.111 9.111 9.111 9.111 9.111 9.111 9.111 9.111 9.111 9.111 9.111 9.111 9.111 9.111 9.111 9.111 9.111 9.111 9.111 9.111 9.111 9.111 9.111 9.111 9.111 9.111 9.111 9.111 9.111 9.111 9.111 9.111 9.111 9.111 9.111 9.111 9.111 9.111 9.111 9.111 9.111 9.111 9.111 9.111 9.111 9.111 9.111 9.111 9.111 9.111 9.111 9.111 9.111 9.111 9.111 9.111 9.111 9.111 9.111 9.111 9.111 9.111 9.111 9.111 9.111 9.111 9.111 9.111 9.111 9.111 9.111 9.111 9.111 9.111 9.111 9.111 9.111 9.111 9.111 9.111 9.111 9.111 9.111 9.111 9.111 9.111 9.111 9.111 9.111 9.111 9.111 9.111 9.111 9.111 9.111 9.111 9.111 9.111 9.111 9.111 9.111 9.111 9.111 9.111 9.111 9.111 9.111 9.111 9.111 9.111 9.111 9.111 9.111 9.111 9.111 9.111 9.111 9.111 9.111 9.111 9.111 9.111 9.111 9.111 9.111 9.111 9.111 9.111 9.111 9.111 9.111 9.111 9.111 9.111 9.111 9.111 9.111 9.111 9.111 9.111 9.111 9.111 9.111 9.111 9.111 9.111 9.111 9.111 9.111 9.111 9.111 9.111 9.111 9.111 9.111 9.111 9.111 9.111 9.111 9.111 9.111 9.111 9.111 9.111 9.111 9.111 9.111 9.111 9.111 9.111 9.111 9.111 9.111 9.111 9.111 9.111 9.111 9.111 9.111 9.111 9.111 9.111 9.111 9.111 9.111 9.111 9.111 9.111 9.111 9.111 9.111 9.111 9.111 9.111 9.111 9.111 9.111 9.111 9.111 9.111 9.111 9.111 9.111 9.111 9.111 9.111 9.111 9.111 9.111 9.111 9.111 9.111 9.111 9.111 9.111 9.111 9.111 9.111 9.111 9.111 9.111 9.111 9.111 9.111 9.111 9.111 9.111 9.111 9.111 9.111 9.111 9.111 9.111 9.111 9.111 9.111 9.111 9.111 9.111 9.111 9.111 9.111 9.111 9.111 9.111 9.111 9.111 9.111 9.111 9.1111 9.111 9.111 9.1111 9.111 9.111 9.111 9.111 9.111	Menu 977 Tries I Perf. 3 11 3 11 3 11 190 190 190 190 190 190	> 1 > 5 0 C (%) 19 19 19 19 19 19	alendar Performar Si Consu Si Con	e Last F Deals 62 Deals 62 Dea	Message ilter Equity 0 2 y valuet 9.118 3.788 2.628 870.65M 815.70M 641.00M 641.00M 641.00M 641.00M 641.00M 641.00M 641.00M 641.00M 641.00M 641.00M 641.00M 641.00M 641.00M 641.00M 641.00M 641.00M 641.00M 641.00M 641.00M 641.00M 641.00M 641.00M 641.00M 641.00M 641.00M 641.00M 641.00M 641.00M 641.00M 641.00M 641.00M 641.00M 641.00M 641.00M 641.00M 641.00M 641.00M 641.00M 641.00M 641.00M 641.00M 641.00M 641.00M 641.00M 641.00M 641.00M 641.00M 641.00M 641.00M 641.00M 641.00M 641.00M 641.00M 641.00M 641.00M 641.00M 641.00M 641.00M 640.00M 840.00M 840.00M 840.00M 840.00M 840.00M 840.00M 840.00M 840.00M 840.00M 840.00M 840.00M 840.00M 840.00M 840.00M 840.00M 840.00M 840.00M 840.00M 840.00M 840.00M 840.00M 840.00M 840.00M 840.00M 840.00M 840.00M 840.00M 840.00M 840.00M 840.00M 840.00M 840.00M 840.00M 840.00M 840.00M 840.00M 840.00M 840.00M 840.00M 840.00M 840.00M 840.00M 840.00M 840.00M 840.00M 840.00M 840.00M 840.00M 840.00M 840.00M 840.00M 840.00M 840.00M 840.00M 840.00M 840.00M 840.00M 840.00M 840.00M 840.00M 840.00M 840.00M 840.00M 840.00M 840.00M 840.00M 840.00M 840.00M 840.00M 840.00M 840.00M 840.00M 840.00M 840.00M 840.00M 840.00M 840.00M 840.00M 840.00M 840.00M 840.00M 840.00M 840.00M 840.00M 840.00M 840.00M 840.00M 840.00M 840.00M 840.00M 840.00M 840.00M 840.00M 840.00M 840.00M 840.00M 840.00M 840.00M 840.00M 840.00M 840.00M 840.00M 840.00M 840.00M 840.00M 840.00M 840.00M 840.00M 840.00M 840.00M 840.00M 840.00M 840.00M 840.00M 840.00M 840.00M 840.00M 840.00M 840.00M 840.00M 840.00M 840.00M 840.00M 840.00M 840.00M 840.00M 840.00M 840.00M 840.00M 840.00M 840.00M 840.00M 840.00M 840.00M 840.00M 840.00M 840.00M 840.00M 840.00M 840.00M 840.00M 840.00M 840.00M 840.00M 840.00M 840.00M 840.00M 840.00M 840.00M 840.00M 840.00M 840.00M 840.00M 840.00M 840.00M 840.00M 840.00M 840.00M 840.00M 840.0	A €



WE BUILD COMMUNITIES

Getting Personal with INVESTMENT

- Connecting Investors to Opportunity and Network
- Simulcast via Live Streaming
- Strong Capital Markets Membership via ABN's Investorium Platform







CEO INTERVIEWS



- Our People Know The Market
- Are Industry Experts Who Can Communicate Your Value
- And Are Respected for Their Insight and Knowledge







GLOBAL SPREAD OF PUBLISHERS

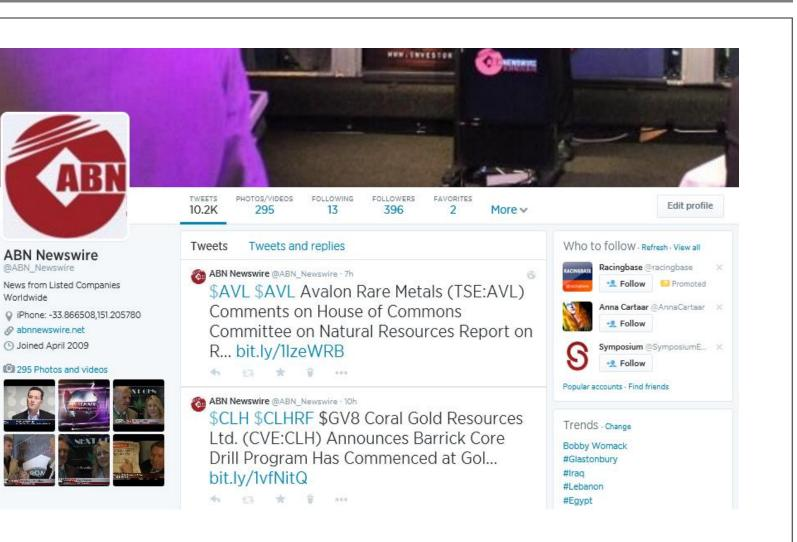




SOCIAL MEDIA ENGAGEMENT

Instant SOCIAL Media

- Twitter
- LinkedIn
- Facebook
- Weibo





MULTILANGUAGE IR WEBSITES

Reach Offshore INVESTORS

- Inform your Stakeholders
- Reach New Investors
- Satisfy Corporate & Social Responsibility

			
	在莫桑比克矿产资源开发 Baobab资源公司是一家专注于莫桑比克中北部地区的大型资源探测开发公司。该公 太特省的铁矿床	公司的旗舰项目,是	BAOBAB RESOURCES
	(简体中文)资源	* 🧮 🔍 🗶	
	Baobab Resources (LON:BAO): CSIRO火法治炼测试工作确认了产品质量 11 April 2014	*****	
ers	BRR媒体采访Baobab Resources董事总经理 Ben James先生 31 March 2014	>>>>> y	
	Baobab Resources Pic (LON:BAO)的探明资源里可保业务进行至少20年,入选铁品位39% 27 March 2014	>>>>> »	快速链接
	Baobab Resources Pic (LON:BAO)截至2013年12月31日的6个月中期结果 5 March 2014	>>>> »	AIM公告
	Baobab Resources Plc(LON:BAO)初次钻探结果预示入选品位提高、运营成本降低的前景 12 February 2014	>>>> »	默挤 报告 演示文



MEASURABLE REACH

Watch Your INFLUENCE Grow

ABN Newswire Communications Report Dashboard

-20.249

-24.305

- 24.462

Rio Tinto Limited

188,301 COMPANY PROFILE VIEWS

812 Total Unique Distributed Articles

CHINESE TRAD

130-

INDONESIAN

18,891

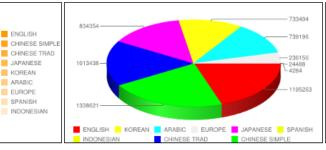
20.412-

21,532-

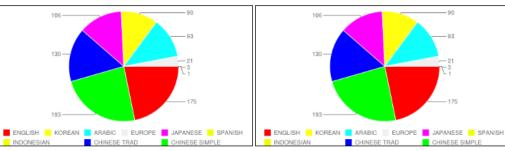
26.204

Company Profile Views on ABN (Click here to View)

Article Page Views on ABN (Click here to View)



6,119,294 Article Views In All Supported Languages





Subscriber Emails Sent Referals to your Website (New)

Articles Distributed to Institutional Platforms (Bloomberg, Reuters,

Distribution / Referal Statistics (Click here to View)

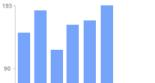
- Page Views
- Company Views
- Website Referrals
- Demographics

812 Articles Distributed For Current Period



104,274 Real Time Distribution / Referal Recipients

97,209-



A GLOBAL TEAM





NEW YORK USA HEADQUARTERS 270 Madison Ave | Suite 1203 | New York, NY USA 10016 Tel: +1-212-796-5788 | csusa@abnnewswire.net

VANCOUVER CANADA OFFICE 666 Burrard St | Suite 500 | Vancouver Canada V6C 3P6 Tel: +1-604-757-4761 | can@abnnewswire.net

SYDNEY AUSTRALIA OFFICE 3 Spring St | Suite 805 | Sydney, Australia 2000 Tel: +61-2-8205-7353 | Fax: +61-2-9225-9034 | cs@abnnewswire.net